



Zinc Die Casting, for Panels (Door Panes)

SPECIFICATION

Zinc die casting **ZD** Powder coated

- Black, RAL 9005, textured finish SW
- Silver, RAL 9006, textured finish SR

Hinge pin

Stainless steel AISI 303

Shim washers

Stainless steel AISI 316L

Clamping screws

Stainless steel AISI 304

Spacer sleeves

Plastic (Polyamide PA)

Rubber inserts

Elastomer (TPE)



Hinges GN 938 are used to fasten door panes, e.g. made of glass or plastic, so that they can rotate. They are designed to match the panel support clamp GN 939 (see page).

The panels (door panes) are clamped between the rubber inserts and additionally secured with spacer sleeves, forming a positive connection.

If the hinges are used with profile systems with 6, 8 or 10 mm slots, T-nuts GN 938.1 (see page) are available as mounting accessories. These make it easy to align the hinges and protect them from twisting.

The covers are supplied loose. They are slid on sideways after assembly and lock into place automatically.



ACCESSORY

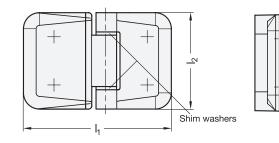
- T-Nuts GN 938.1 (see page)

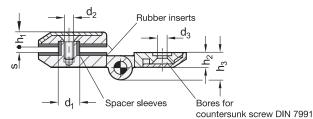
ON REQUEST

- Other colors

TECHNICAL INFORMATION

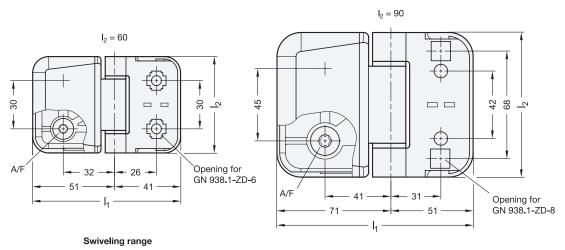
- List of Hinge Types (see page 1362)
- Load Rating Information (see page A40)
- Plastic Characteristics (see page A2)
- Stainless Steel Characteristics (see page A26)





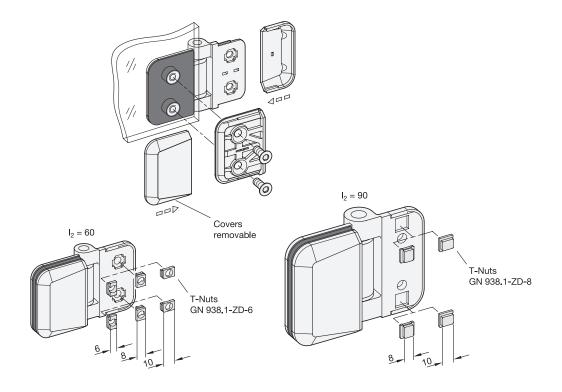
GN 938

Description	lı	l 2	s Nominal size	s Clamping range	dı -0.2	d2 Clamping screw	d³ For screw	hı	h 2	hз	A/F	2,7
GN 938-ZD-92-60-4-SW	92	60	4	48	13	M 6	M 6	9.5	9.5	17	T30	360
GN 938-ZD-92-60-4-SR	92	60	4	48	13	M 6	M 6	9.5	9.5	17	T30	360
GN 938-ZD-122-90-8-SW	122	90	8	812	16	M 8	M 8	13.5	13.5	25	T45	1035
GN 938-ZD-122-90-8-SR	122	90	8	812	16	M 8	M 8	13.5	13.5	25	T45	1035

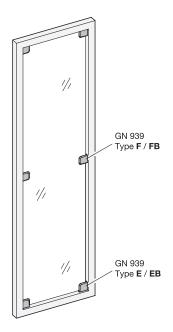


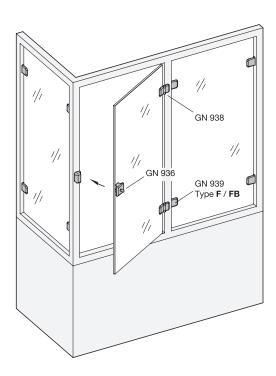
180°

Assembly Instructions



Application Example







Hinges GN 938 T-Nuts GN 938.1 Panel Support Clamps GN 939

